

Partnership and look-through company (LTC) return guide 2021

Read this guide to help you fill in your IR7 return.

Complete and send us your IR7 return by 7 July 2021, unless you have an extension of time to file.

Go to our website for information and to use our services and tools.

- Log in or register for myIR manage your tax and entitlements online.
- Calculators and tools Use our calculators, worksheets and tools. You can check your tax code, find filing and payment dates and calculate your student loan repayment.
- Forms and guides download our forms and guides.

Forgotten your user ID or password

Request these online from the myIR login screen and we'll send them to the email address we hold for you.

How to get our forms and guides

You can get copies of our forms and guides at ird.govt.nz/forms-guides

The information in this guide is based on current tax laws at the time of printing.

Contents

		Page
ird.govt.nz		2
How to get ou	r forms and guides	2
Introduction		4
Q10	Schedular payments	6
Q11	New Zealand interest	6
Q12	New Zealand dividends	8
Q13	Māori authority distributions	9
Q14	Income from another partnership	11
Q15	Income from another LTC	11
Q16	Overseas income	13
Q17	Business income	16
Q18	Income and expenditure from residential property	17
Q19	Other rental activities income	20
Q20	Income from taxable property sales/disposals	21
Q20A	Residential land withholding tax (RLWT) credit	22
Q21	Other income	23
	Loss carry-back	25
Q23	Expenses	26
Q25	Deduction for losses extinguished on transition from a QC or LAQC	27
Q26	Attribution of income/loss	29
Completing ye	our IR7L or IR7P	29
Boxes		
Q26A	IRD number	29
Q26B	Attribution of income/loss	29
Q26C to 26J	Attributed income/loss	30
Q26K	Total income	30
Q26L	Deduction for extinguished losses	30
Q26M	Residential rental deductions	30
Q26N to 26P	Attributed tax credits	30
Q26Q to 26T	Non-allowable deductions (IR7L only)	31
Example 1	Loss limitation rule no longer applies - owner with previously non-allowable deductions	31
Example 2	LTC loss limitation rule - current year limitation only	36
Example 3	LTC loss limitation rule - with non-allowable deductions brought forward	40
Q27	Additional disclosure of foreign investments	50
ACC levies	-	51
Services you n	nay need	52
Need to speak		52
Privacy		52
If you have a c	omplaint about our service	53

Introduction

Who must complete an IR7 return

Every partnership or look-through company (LTC) must complete an IR7 return showing their total income after expenses and attach either the Partnership income/loss attribution - IR7P or the Look-through company (LTC) income/loss attribution - IR7L.

The partnership or LTC is not assessed for tax, but each partner or owner is liable for tax on their share of income from the partnership or LTC.

Each partner or owner must complete an individual tax return showing all income, including their share from the partnership or LTC.

Return due date

If the partnership or LTC has a 31 March balance date, you have until 7 July 2021 to send in the return, unless you've been granted an extension of time. If you have an agent or a balance date other than 31 March this date may be different.

Business industry classification (BIC) code

We're lawfully required to supply the Accident Compensation Corporation (ACC) with a code for your business or trading activity, for levy classification and calculation.

If your BIC code is not preprinted on the return or is different from the preprinted one, please enter the correct code.

To work out your main business or trading activity and its code, go to **businessdescription.co.nz** or call ACC on 0508 426 837.

It's important that you choose the code which most accurately reflects your main business or trading activity.

Please provide the code only. Do not provide a description.

Has the partnership or LTC ceased?

If this is the final return, include a set of accounts (if required) up to the date the partnership or LTC ceased. Also include details of any distribution of assets and liabilities.

If the partnership or LTC is registered for GST or as an employer, you will also need to complete a **Business** cessation - IR315 form to finalise your records.

Depending on the partnership's or LTC's circumstances, other issues may also need to be finalised, for example outstanding returns and/or arrears.

Find out how to finalise the partnership's or LTC's tax accounts or deregister for GST at ird.govt.nz

Note

An LTC is still a legal entity until it's taken off the Companies Register. An LTC can stop trading but still have tax obligations, for example completing returns.

Nil returns

Every partnership and LTC must complete an income tax return, whether or not it has been active. If there is no gross income to declare, losses to claim, and no disclosures to make at Question 27 (read page 50) you can complete a nil return. Complete the return up to Question 9 and sign the declaration at Question 28.

For more information on look-through company rules, read our **Look-through companies** - **IR879** guide.

Questions

Question 10 Schedular payments

If the partnership or LTC has received schedular payments, we'll send you a Summary of income, detailing the payments received and the tax deducted.

From your Summary of income, copy the total tax deducted into Box 10A and gross payments into Box 10B.

The Summary of income may not contain all your earnings information. If any details are missing, please include them at Question 10.

If the partnership or LTC is registered for GST, your gross schedular payments should not include any GST. If they do, show the gross payments at Question 10 and deduct the GST portion at Question 23.

Question 11 New Zealand interest

Include interest from all New Zealand sources at Question 11.

The interest payer will usually send you an **RWT** withholding certificate - IR15, showing the gross interest paid and the amount of RWT deducted.

Write the total of all RWT deducted in Box 11A.

Add up all the gross interest amounts (before the deduction of any tax) and write the total in Box 11B.

Note

If expenses are deductible against the interest income (for example commission), claim them at Question 23. Read the note about expenses on page 26.

Do not send us interest statements or IR15 certificates with the return. Keep these in case we ask for them later.

Interest on broken term deposits

If you've broken a term deposit during the year, you may have to account for "negative interest". This is interest repaid on a term deposit and may reduce the amount of interest to declare in your return.

If the term deposit was broken in full, or it was business related, deduct the negative interest from the gross interest shown on the IR15 or equivalent statement.

Deduct the allowable negative interest component, using the worksheet below, before entering the gross amount at Question 11 of your return. In all other cases, the negative interest is deductible in a later return when the term deposit matures.

Worksheet		
Copy your gross interest from your RWT on interest form to Box 1.	•	
Print any negative interest you've paid in Box 2.	•	
Subtract Box 2 from Box 1 and print the answer in Box 3.	•	
Copy this amount to Box 11B of your tax return.		

Interest paid or charged by Inland Revenue

If we paid you interest, include it in Box 11B for the income year the partnership or LTC received the interest.

If the partnership or LTC paid us interest, include it as a deduction in Box 23 of the return for the income year the interest is paid. Read about expenses on page 26.

Interest from overseas

If the partnership or LTC received interest from overseas, convert your overseas interest and tax credits to New Zealand dollars and show the amounts at Question 16. Please read the notes about overseas income on pages 13 to 16.

Income from financial arrangements

If the partnership or LTC was a party to a financial arrangement, such as government stock, local authority stock, mortgage bonds, futures contracts or deferred property settlements, you may have to calculate the income or expenditure from the financial arrangement using a spreading method, rather than on a cash basis. To work out if you must use a spreading method, please read Financial arrangements on pages 24 to 25.

If the financial arrangement matures, is sold, remitted or transferred, you must do a "wash-up" calculation known as a base price adjustment.

Any RWT will be deducted on a cash basis. Show the RWT deducted and any income from the financial arrangement in Boxes 11A and 11B.

Question 12 New Zealand dividends

Dividends are the part of a company's profits that it passes on to its shareholders. Unit trusts are treated as companies for income tax purposes. Distributions from unit trusts will generally be taxable and are treated as dividends.

Complete Question 12 if you received any New Zealand dividends, including dividends from your local electricity or gas supplier. Do not include a dividend that's a distribution of the trust's capital and is tax free. The company or unit trust that paid you the dividend will send you a dividend statement.

Do not send us any dividend statements with the return. Keep these in case we ask for them later.

Note

If expenses are deductible against the dividend income (for example commission), claim them at Question 23. Read the note about expenses on page 26.

Credits attached to dividends

A New Zealand company or unit trust may attach several types of credits to dividends.

Imputation credits are credits for part of the tax the company has already paid on its profits, which means the dividends are not taxed twice.

RWT is deducted from your dividend to bring the total credits withheld up to 33% of the gross dividend.

What to show in your return

Your dividend statements show the amount:

- you received (net dividend)
- of any imputation credits, and
- of any RWT credits.

Add all these amounts together to work out your total gross dividends and enter this in Box 12B.

Add up all the imputation credits and print the total in Box 12. Add any dividend RWT credits and print the total in Box 12A.

Shares instead of dividends

If the partnership or LTC received shares instead of dividends, include them as income at Question 12. Write the amount as if you received dividends instead of shares.

Dividends from overseas

Please read about overseas income on pages 14 to 16 of this guide.

Question 13 Māori authority distributions

Māori authorities can make various types of distributions.

Fill in Question 13 if you received any taxable Māori authority distributions. The Māori authority that paid you the distribution will send you a Māori authority distribution statement.

Credits attached to distributions

The Māori authority may attach a credit to the distribution it makes to members. This credit will be classified as a Māori authority credit and is part of the tax the Māori authority has already paid on its profits, so the distributions are not taxed twice.

What to show in your return

Your Māori authority distribution statement shows the amount of:

- the distribution made to you, including the taxable portion and the non-taxable portion, and
- Māori authority credit.

Transfer these amounts, leaving out any non-taxable distributions, to the relevant boxes at Question 13.

Example

A Māori authority makes a pre-tax profit of \$10,000. It pays tax on this profit of \$1,750 (Māori authority tax rate of 17.5%) and distributes the entire profit to their 10 members. Each member will receive \$825 as a cash distribution and \$175 of Māori authority credits.

Each member of the authority liable to complete an IR7 return would show the following information at Question 13:

Box 13A - \$175

Box 13B - \$1,000 (made up of \$825 + \$175)

Non-taxable distribution

You do not need to include in the IR7 return any other distributions received from a Māori authority that are not taxable in the hands of a Māori authority member. These amounts are non-taxable distributions and cannot have credits attached.

For more information read our Māori authority guide - IR487.

Question 14 Income from another partnership

If the partnership or LTC received any income or loss from another partnership, write the details at Question 14.

Do not include any:

- interest and RWT show these at Question 11
- dividends, imputation credits, and dividend RWT show these at Question 12
- Māori authority distributions and credits show these at Question 13
- overseas income and any credits attached show these at Question 16, see pages 13 to 16
- residential property income show this at Question 18, see page 17
- other rental income show this at Question 19, see pages 20 to 21
- taxable property sales/disposals show this at Question 20, see page 21
- other income show this at Question 21, see pages 23 to 26.

Add up all the other income from partnerships and include the total in Box 14B. If a loss, put a minus sign in the last box.

Add up any other tax credits and include the total in Box 14A.

Question 15 Income from another LTC

If the LTC received income from another LTC, write the details at Question 15.

Note

A partnership does not receive income or deductions from an LTC. If 2 or more people jointly receive income or deductions from an LTC, they should show these on their own returns, not the partnership's return.

LTCs are transparent (looked through), meaning the owners are treated as having received the income and incurred the loss of the company.

The LTC will normally supply the information required to complete your return.

Do not include any of the following types of income received from another LTC at Question 15:

- interest and RWT show these at Question 11
- dividends, imputation credits, and dividend RWT show these at Question 12
- Māori authority distributions and credits show these at Question 13
- overseas income and any credits attached show these at Question 16, see pages 13 to 16
- residential property income show this at Question 18, see pages 17 to 18
- other rental income show this at Question 19, see pages 20 to 21
- taxable property sales/disposals show this at Question 20, see pages 21 to 22
- other income show this at Question 21, see pages 23 to 26.

Change to the loss limitation rule

This rule limits the amount of deductions an owner can claim to the amount of their owner's basis, which represents their economic interest in the LTC.

The loss limitation rule no longer applies to most LTC owners. It continues to apply for owners of LTCs that are in a partnership or joint venture that includes another LTC.

What to show on your return

Add up all the other income from LTCs and include the total in Box 15B. If a loss, put a minus sign in the last box.

Add up any other tax credits and include the total in Box 15A.

Add up any non-allowable deductions this year from LTCs and include the total in Box 15C.

Note

There should not be non-allowable deductions this year unless the loss limitation rule still applies.

If you had any non-allowable deductions brought forward from last year, you may be able to claim some, or all, of the brought forward amount this year. Print the amount claimable in Box 15D prior years' non-allowable deductions claimed this year.

If you have an amount in Box 15C, add this to Box 15B and put the total in Box 15E.

If you have an amount in Box 15D, subtract this from Box 15B and put the total in Box 15E.

If you do not have any amounts in Box 15C or Box 15D, copy the amount from Box 15B into Box 15E.

Box 15E is your adjusted LTC income.

Question 16 Overseas income

If the partnership or LTC received overseas income, for example from interest or financial arrangements, show this at Question 16.

Convert all overseas income and qualifying overseas tax paid to New Zealand dollars. You can do this by:

- using the rates available on ird.govt.nz/tools-calculators
- contacting the overseas section of a trading bank and asking for the exchange rate for the day you received your overseas income.

Tax paid overseas is distributed to the partners or owners and the tax credit limit is calculated on the partner's or owner's income tax return. Keep evidence of overseas tax paid with your tax records for 7 years. For more information about foreign tax credits read A guide to foreign investment funds and the fair dividend rate - IR461.

If the income was received from a financial arrangement, please read our Tax Information Bulletin (TIB), Vol 20, No 3 (April 2008).

Overseas dividends

There are 2 situations covering the treatment of overseas dividends. Each owner or partner will need to determine which of the following applies to their share of foreign investments:

- If the shares have FIF income or loss calculated, do not include any dividends paid from these shares on the IR7 return. Instead, show the calculated FIF income or loss at Box 16B.
- If the shares are covered by 1 of the FIF exclusions (see page 15), show the dividends at Box 16B.

Each owner or partner will need to advise their individual amount of either the FIF income or loss (or their FIF calculation method) or the dividend, to be included on the IR7 return. Show each owner's or partner's individual amount, plus any other allocation of overseas income, at Box 16B on the IR7 return and at Box 26F on the IR7L or IR7P form - see page 30. This information is also used in determining the income amount at Box 4 on page 33 of this guide.

In either situation, include any qualifying overseas tax credits attached to the dividends at Box 16A. Some Australian dividends can have New Zealand imputation credits attached. Include these at Box 12. **Note you cannot claim Australian franking credits.**

If the partnership or LTC received dividends from an overseas company through an agent or trustee who deducted RWT in New Zealand or dividends treated as interest, show the New Zealand RWT deducted at Box 12A.

Note

If you've shown an imputation credit in Box 12 or an RWT credit in Box 12A and there is no income associated to these in Box 12B, you'll need to attach a note to the top of page 3 of your return with the details.

Foreign investment fund (FIF) income or loss

If at any time during the 2021 income year the partnership or LTC held rights like shares, units or an entitlement to benefit in any foreign company, foreign unit trust, foreign superannuation scheme or foreign life insurance policy, the partners or owners may be required to calculate FIF income or loss in their own income tax returns.

Generally, the partners or owners will use the fair dividend rate to calculate FIF income. The partners or owners may also need to complete an additional FIF disclosure form. See Question 27 on page 50.

The main exclusions from an interest in a FIF are:

- investments in certain Australian resident companies listed on approved indices on the Australian stock exchange, that maintain franking accounts. Investments covered in the list are available in the Australian share exemption list - IR871
- interest in certain Australian unit trusts
- limited exemptions for interest in certain venture capital interests that move offshore (for 10 income years from the income year in which the company migrates from New Zealand)
- a 10% or greater interest in a CFC
- an individual or trustee of certain trusts, who is a partner or owner and holds, at all times in the income year, FIFs with a total cost of \$50,000 or less.

You can find more information on the exclusions and the FIF rules at ird.govt.nz/foreign-investment-funds and in our Tax Information Bulletins (TIBs) - see the online index for relevant issues.

Controlled foreign company (CFC) income or loss

If at any time during the 2021 income year the partnership or LTC has attributed CFC income or loss, the partners or owners may be required to calculate this in their own income tax returns.

A loss from a CFC cannot be used to offset domestic income or be included in domestic losses that are carried forward to the 2021 income year. Generally, these losses

can only offset income or future income from CFCs that are resident in the same country as the CFC that incurred the loss.

The partners or owners may also need to complete an additional CFC disclosure form. See Question 27 on page 50.

Question 17 Business income

Write the net profit or loss in Box 17B. This is the amount of income or loss after deducting all allowable business expenditure. If this is a loss, put a minus sign in the last box. Refer to our **Smart business** - **IR320** guide for information on allowable business expenditure and record keeping.

Attach 1 of these to the top of page 3 of your return:

- a set of the partnership's or LTC's financial accounts
- a completed Financial statements summary IR10 form
- a completed Farming income IR3F form, or Schedule of business income - IR3B form.

If you complete an IR10, which speeds up the processing of the return, you do not need to send us your financial accounts as well, but keep them in case we ask for them later.

Attribution rule

Anyone who provides services and puts an intermediary between themselves and the recipient of the personal service has income earned allocated to them, not the intermediary.

If this rule applies to persons associated to your partnership or LTC, it will affect the amount of taxable income in this return.

When applying the attribution rule, LTCs are treated as associated entities and not as being transparent.

To find out how to apply this rule, please read our Tax Information Bulletins (TIBs), Vol 12, No 12 (December 2000), Vol 13, No 11 (November 2001), and Vol 21, No 8 Pt 2 (October/November 2009).

If you need more information, contact us - see page 52.

Question 18 Income and expenditure from residential property

This question applies to owners of residential rental property, including overseas property subject to the residential rental property deduction rules in **subpart EL** of the Income Tax Act 2007.

Most residential rental properties are subject to the residential property deduction rules (also known as the ring-fencing rules). The rules generally limit the amount of residential deductions you can claim in the year to the total amount of residential income earned in that year. If the residential property makes a loss it must be carried forward to the next year in which residential income, including income from properties held on revenue account, is earned.

The residential property calculations are made at the partner or owner level as they may have other residential income and deductions that need to be included. There are 2 levels of exclusions from the rules.

Any rental income or loss and net income or loss from a taxable disposal is fully excluded from the rules if the property is:

- the main home
- property subject to the mixed-use asset rules (holiday home rented out part-time)
- property owned by companies other than close companies
- · property owned by government enterprises
- · certain employee accommodation.

For these types of property, the existing rules apply with the rental income or loss shown at Box 19B and net income or net loss from a taxable disposal shown in Box 20B.

Any rental net loss and net loss from a taxable disposal is partially excluded from the new rules if it is for:

- property that will always be taxed on sale, being revenue account property of a person in the business of building, developing or dealing in land
- other revenue account property the person has notified us they want the exclusion to apply to.

For these types of property any rental net loss is shown at Box 19B and taxable disposal net loss is shown at Box 20B. Net rental income and net income from a taxable disposal plus any depreciation recovered is shown as residential income at Box 18B.

Refer to the **Rental income** - **IR264** guide for information on when the rules apply, how to calculate your income, the amount of deductions you can claim this year, and the amount of any excess deductions that must be carried forward.

The residential property deduction rules also apply to a partnership or LTC that has borrowed money to acquire an interest in certain entities with significant rental property holdings - a residential land-rich entity - and has interest expenditure on the borrowed money.

Residential land-rich entity - a close company, partnership or LTC that holds more than 50% of its assets by value in residential land directly or indirectly. They come under the interposed entities rules as part of the residential property deduction rules.

For more information about the interposed entity rules, see page 60 of the Tax Information Bulletin Vol 31 No.8 September 2019.

Completing Question 18 your return

Tick the method you used to calculate your residential property income and deductions.

You use 1 of the following:

- Portfolio basis combine the income and deductions for all rental properties in the portfolio.
- Individual, property-by-property basis income and deductions of individual property calculated separately to other property. You need to maintain separate records for each property to choose this option. The details for each property need to be provided to the partners or owners.
- Combination of the property-by-property basis and portfolio basis - choose to apply different methods to different property. Some properties are held in a portfolio and others are held on property-by-property basis.

For a partnership most of the calculations for excess rental deductions are made in the partners return. The partnership needs to provide sufficient information for the partners to complete their return correctly. If a partner wants to use the individual method the partnership needs to maintain separate records for each rental property and pass each property's details to the partner.

For an LTC, the owners need to complete their return using the same method chosen by the LTC for their share of the income and deductions. An owner can choose a different method for other rental properties they own.

Example

An LTC uses the portfolio method. The portfolio was loss-making overall, so any shareholder who directly holds other residential properties subject to the ring-fencing rules can include those other properties as part of the portfolio. They can then use their share of the deductions that flow through from the LTC against their total residential income. This includes their residential income from the LTC and any other residential income they derive.

Example

An LTC uses the property-by-property basis. The shareholders must also use this method in their own returns. So, if residential deductions for the property exceed the residential income from the property, the shareholder can only use their share of the deductions up to their share of the income from the property. Their excess deductions cannot be used against residential income from a property they own directly.

The Residential property deductions worksheets - IR1226 can be used to calculate the information required to be shown in your return.

Write the total residential income in Box 18B. This is the total of the following amounts:

- (a) all residential rental income from a portfolio and/or individual property
- (b) all depreciation recovery income for assets disposed of from a portfolio and/or individual property
- (c) net income from the taxable sale/disposal of a property in a portfolio and/or individual property, and
- (d) all net residential rental income, depreciation recovery income and net income from the taxable disposal of property from residential property excluded because it is held on revenue account.

Only include the net income from a disposal once.

Write the total eligible deductions for residential rental properties in Box 18C.

Include the amount of any interest paid on an investment in a residential land rich entity that relates to residential rental activity in Box 18B. Include the amount of other interest paid in Box 19B.

The partners or owners share of these are shown in boxes 26G and 26M on the IR7P or IR7L.

Note

If you have taxable net income from other residential properties outside the rules, such as net rental income from a property held on revenue account or net income from a taxable disposal, you can allocate this income across any rental properties with excess deductions and include it in Box 18B Total residential income.

Question 19 Other rental activities income

Write the net profit or loss (total rents minus expenses) in Box 19B. If this is a loss, put a minus sign in the last box. Only include net residential rental income or losses not covered by the residential property deduction rules such as commercial rental income. Do not include any residential rental income already included at Question 18.

Attach 1 of these to the top of page 3 of your return:

- a set of the partnership's or LTC's financial accounts
- a completed Financial statements summary IR10 form, or
- a completed Rental income IR3R form.

Question 20 Income from taxable property sales/disposals

Include all income from land sales that are excluded from the residential property deduction rules. Tax losses from disposals of residential property are also included under this question. Net income from a bright-line sale is included under Residential income at Question 18, except the main home and holiday home taxed under the mixeduse asset rules.

The profits are taxable if the partnership or LTC:

- buys a property for the purpose or intention of resale
- buys and sells land and/or buildings as a business.

The profits may be taxable if the partnership or LTC:

- trades as a builder and improves a property before selling it
- develops or subdivides land and sells sections, or
- has a change of zoning on its property, and sells it within 10 years of buying it.

If the partnership or LTC is a New Zealand tax resident it will need to pay tax on its worldwide income under New Zealand tax law. This includes any property sales worldwide whether caught under the bright-line test for residential property sales or the other property rules.

If the partnership or LTC purchased a residential property on or after 1 October 2015 and sold/disposed of it within the bright-line period, any profit will be taxable, whether the intention at the time of purchase was for resale or not. This is called the bright-line test.

The bright-line period for:

- properties purchased/acquired on or after 1 October
 2015 through to 28 March 2018 inclusive, is 2 years
- properties purchased/acquired on or after 29 March 2018 is 5 years.

Write the income or loss (other than a bright-line income or loss) at Box 20B.

For more information on property sales see our guide Buying and selling residential property - IR313.

Complete a **Property sale information** - **IR833** form for each property sold/disposed of and include it with the return. The form explains how to calculate and correctly return the resulting profit or loss. The form can be downloaded from our website **ird.govt.nz/forms-guides** Complete the form even if the details have been included in a **Financial statements summary** - **IR10** or set of accounts.

Question 20A Residential land withholding tax (RLWT) credit

If a partner had RLWT deducted from the sale or transfer of a residential property located in New Zealand, they'll need to show the full amount of the RLWT in their own individual income tax return. Do not include it in the partnership tax credits.

If the LTC is an "offshore RLWT person" and has sold or transferred residential property located in New Zealand, RLWT may have been deducted from the sale price.

The LTC should have received a statement on the completion of the sale process showing the amount of RLWT deducted. The LTC can claim a credit for any RLWT deducted. Show the amount of RLWT deducted, less any RLWT paid back to the LTC and/or transferred to outstanding amounts during the income year.

If there was more than 1 amount of RLWT deducted, show the combined amount, less any RLWT paid back to the LTC and/or transferred to outstanding amounts during the income year.

Question 21 Other income

If you invested capital in a partnership or LTC but did not take an active part in the day-to-day operation or management of the business, any earnings would be considered passive income. Enter this amount at Question 21 unless you've already included it at another Question on your return.

Also at Question 21 show any other income the partnership or LTC received, for example sale of:

- non-FIF shares or other property
- securities.

If the partnership or LTC received any of the income listed above, please read the following.

Income from sale of non-FIF shares or other property

Profits from the sale of shares and other property are taxable if the partnership or LTC buys:

- and sells shares or other property as a business
- shares or other property for resale, or
- shares or property to make a profit.

List the details of gross income and expenses from these sales on a separate sheet of paper and attach it to the top of page 3 of your IR7. Include the total profits in Box 21B.

Selling or disposing of assets

If the partnership or LTC sold or disposed of a depreciated asset for more than its adjusted tax value, you may need to account for depreciation recovered.

You can use the depreciation calculator on our website **ird.govt.nz** to get a complete depreciation schedule for any asset. The schedule includes the amount to claim in the year of purchase and any adjustment in the year of sale. For more information read **Depreciation** - a **guide for businesses** - **IR260**, and either **Depreciation rates** - **IR265** or **Historic depreciation rates** - **IR267**.

Losses from shares or other property

If the partnership or LTC has made a loss and you can show that if the partnership or LTC had made a profit it would have been taxable, the partnership or LTC may be able to claim the loss as an expense. Include the total loss at Box 21B.

Write the details of the loss on a separate sheet of paper and attach it to the top of page 3 of your IR7. Include details of other profits or losses made from similar sales, whether in this tax year or earlier.

Financial arrangements

A partner or owner must account for income from financial arrangements on an accrual basis. Financial arrangements include government stock, local authority stock, mortgage bonds, futures contracts and deferred property settlements.

Changes to the rules for the treatment of financial arrangements have split the rules into 2 sets. Generally, the first set applies to financial arrangements entered into before 20 May 1999 and the second applies to financial arrangements entered into, on or after that date.

Both sets of rules require the income or expenditure to be spread over the term of the financial arrangement. Both sets of rules allow some exceptions from these spreading provisions if the partner or owner is a cash-basis holder (under the first set of rules), or a cash-basis person (under the second set of rules).

The partner or owner is a **cash-basis holder** if, before 20 May 1999:

- they held financial arrangements of \$600,000 or less in value, or
- the income derived from the financial arrangements was \$70,000 or less, and
- the difference between the person's gross income calculated under the cash basis and that calculated under the accrual method is no more than \$20,000.

The partner or owner is a **cash-basis person** if, from 20 May 1999:

- the value of all financial arrangements added together is less than \$1 million, or
- the absolute value (the value no matter whether it's a positive or a negative figure) calculated under the accrual rules in the income year from the financial arrangement is less than \$100,000, and
- in comparing the gross income and expenditure using a spreading method under the accrual rules with the cash-basis income and expenditure, the result is less than \$40.000.

To determine whether the partner or owner is a cash-basis holder or cash-basis person, they must take into account their share of the financial arrangement, or their share in the gross income or expenditure under the financial arrangement the partnership or LTC is a party to.

Sale or maturity of financial arrangements

Whether or not the exemption from the spreading methods applies, when a financial arrangement matures, is sold, remitted or transferred, you must do a "wash-up" calculation, known as a base price adjustment. The calculation ensures the total gains or losses from the financial arrangement are accounted for.

If you need any information about calculating a base price adjustment, call us on 0800 443 773.

Loss carry-back

Each partner or shareholder must decide if they will carry back their share of any loss and include it in their own income tax return.

The partnership or look-through company does not need to elect into the loss carry-back scheme.

Question 23 Expenses

The partnership or LTC may have incurred expenses in generating its income, for example:

- commission deducted from interest and dividends
- expenses for return preparation, or
- interest paid to Inland Revenue for late payment of tax in the income year it is paid.

If the expenses have not already been claimed in the return, print the amount in Box 23.

Question 25 Deduction for losses extinguished on transition from a QC or LAQC

If the partnership or LTC had losses which were extinguished on transitioning from a QC or LAQC, each owner or partner is allowed a deduction for an amount equal to the amount given by the following formula:

(Loss balance extinguished – prior years' deductions) × partnership share or owner's effective interest

Note

This is limited to the partner's or owner's share of net partnership or net LTC income for the year.

Loss balance extinguished is the loss balance extinguished on transition from a QC or LAQC. If it includes foreign losses please contact us to make sure they are accounted for correctly.

Prior years' deductions is the total amount of deductions for extinguished losses allowed in previous income years for all persons with a share in the partnership, or an effective look-through interest in the LTC. If this is the first year deductions have been claimed for extinguished losses, the amount will be zero.

Work out the maximum allowable deduction for each owner or partner using the calculation table below and on page 28.

Boxes 1 to 3 only need to be completed once. Use the resulting figures for all owners or partners.

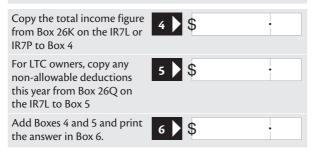
Boxes 4 to 9 must be completed for each owner or partner using their information from the IR7L or IR7P.

Loss balance extinguished (copy this figure to Box 25 on the IR7)	1)\$
Prior years' deductions (copy this figure to Box 25A on the IR7)	2 > \$
Subtract Box 2 from Box 1 and print the answer in Box 3.	3 \\$

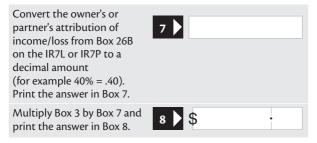
If the answer in Box 3 is zero, no further deductions for extinguished losses can be claimed by the owners or partners. If it is greater than zero, continue below.

Note

Information on completing the IR7L is explained later in this guide. Attribution of income/loss is explained on page 29, and how to complete Box 26Q is explained on pages 31 to 38 of this guide.



If Box 6 is a loss, the owner or partner is not entitled to a deduction this year. If it is not a loss, continue below.



Print the amount from either Box 6 or Box 8, whichever is the lesser, in Box 9 below. This is the maximum deduction for the owner or partner.



Copy the amount from Box 9 to Box 26L on the IR7L or IR7P form.

Add up the maximum deductions for all owners or partners and print the answer in Box 25B of the IR7 return.

Question 26 Attribution of income/loss

All income, losses and tax credits must be attributed to the partners or owners in proportion to their share in the partnership or effective look-through interest in the LTC.

At Question 26 tick which entity the income/loss details are attached for.

- partnerships, complete the IR7P to provide attribution details for all partners, or
- LTCs, complete the IR7L to provide attribution details for all owners.

Show the details for each partner or owner on the relevant form. If there are more than 2 partners or owners, use additional IR7P or IR7L forms. You can print them from our website ird.govt.nz

Attach all IR7P or IR7L forms to the top of page 3 of your IR7 return.

Completing your IR7L or IR7P

Box 26A IRD number

Print the partner's or owner's IRD number. If you do not know their IRD number you will need to contact them to request it.

Box 26B Attribution of income/loss

Show the attribution of income or loss the partner or owner is entitled to as a percentage of the total. Write percentages as four-digit numbers, for example show 15% as 15.00.

Note

For LTCs with only 1 owner the percentage will be a five-digit number, for example show 100% as 100.00.

For LTCs, effective look-through interest determines each owner's attribution of income or loss from the LTC.

Each owner's effective look-through interest is generally determined by the percentage of shares the owner has in the LTC.

For more information read our Look-through companies - IR879 guide

Boxes 26C to 26J Attributed income/loss

Print the partner's or owner's attribution of:

- interest (from Question 11) in Box 26C
- dividends (from Question 12) in Box 26D
- Māori authority distributions (from Question 13) in Box 26E
- overseas income (from Question 16) in Box 26F
- residential income (from Question 18) in Box 26G
- other rental income (from Question 19) in Box 26H
- other passive income (from Questions 20 and 21 minus any relevant expenses at Question 23, including income received by a non-active partner or owner in the business) in Box 26I
- all other income and expenses (not already included in Boxes 26C to 24I) in Box 26J.

Box 26K Total income

Print the total of all Boxes 26C, 26D, 26E, 26F, 26G, 26H, 26I and 26J in Box 26K. If a loss, put a minus sign in the last box.

Note

The totals of all partners' or owners' Box 26Ks must add up to the IR7 income or loss shown in Box 24. If they do not, it will take us longer to process your return.

Box 26L Deduction for extinguished losses

See instructions on pages 27 to 28 of this guide.

Box 26M Residential rental deductions

Print the partner's or owner's attribution in Box 26M.

Boxes 26N, 26O and 26P Attributed tax credits

Print the partner's or owner's attribution of:

overseas tax paid (from Question 16) in Box 26N

- imputation credits (from Question 12) in Box 26O
- other tax credits (from Questions 10 to 15, excluding any imputation credits) in Box 26P.

Boxes 26Q to 26T Non-allowable deductions (IR7L only) - where loss limitation rule does not apply for the owner(s)

Note

This information applies for an LTC who is not subject to the loss limitation rule. See the note on page 12.

Non-allowable deductions this year

There will not be non-allowable deductions this year as the loss limitation rule no longer applies. Do not include an amount in Box 26Q.

Non-allowable deductions brought forward

Note

The LTC should have records of the non-allowable deductions brought forward.

Prior years' non-allowable deductions claimed this year

This will be the same as the amount in Box 26R and is the amount claimable this year. Copy the amount in Box 26R to Box 26S.

Non-allowable deductions carried forward

There should be no non-allowable deductions to carry forward. Leave Box 26S blank.

Example 1

Loss limitation rule no longer applies - owner with previously non-allowable deductions

The following details are for Catherine who owns all of the shares in Company A, an LTC.

IRD number	12-121-212
Total gross income	\$10,000
Expenses/deductions	\$15,000
Loss	\$5,000
Non-allowable deductions brought forward	\$10,000

Boxes 26Q to 26T Non-allowable deductions (IR7L only) - where loss limitation rule still applies for the owners

Note

This information only applies for an LTC that is in a partnership or joint venture with another LTC.

The loss limitation rule ensures that the deductions claimed reflect the level of an owner's economic loss in the LTC. The "owner's basis" refers to the adjusted tax book value of an owner's investment in the LTC. The deductions an owner can claim are restricted if the overall deductions exceed the owner's basis in the LTC.

See examples of the loss limitation rule on pages 38 to 53.

Note

For each owner calculate their owner's basis and any non-allowable deductions using the tables and information on pages 33 and 34. Please see Part 7 of our **Look-through companies** - **IR879** guide before calculating the owner's basis. It explains the terms used in the following calculation.

If there's more than 1 owner, complete the tables on pages 33 and 34 for each owner separately.

Calculate the owner's basis here:			
Investments	1	\$	
Distributions	2	\$	
Subtract Box 2 from Box 1	3	\$	
Income	4	\$	
Add Boxes 3 and 4	5	\$	
Deductions from previous tax years (but excluding any non-allowable deductions in those years)	6	\$	
Subtract Box 6 from Box 5	7	\$	
Disallowed amounts	8	\$	
Subtract Box 8 from Box 7*	9	\$	

^{*} If Box 9 is a negative amount it means the owner has negative equity in the LTC and their owner's basis will be treated as nil. Print "0.00" in Box 9.

Note

Deductions in Box 6 above also includes all the deductions claimed against gross income from the LTC from all sources in previous years in which the company was an LTC. For example, if the LTC has a rental property, all the deductions claimable against the rental income will be included in the total deductions figure, as well as expenses incurred in producing income from all other sources.

When each owner's basis (Box 9 on the previous page) has been calculated you can work out if there is any limitation on the deductions claimable for each owner. If the:

- owner's basis (Box 9) is more than their attribution of the deductions (expenses), you will not need to complete Box 26Q - go to Non-allowable deductions
- attribution of deductions (expenses) to the owners are more than their owner's basis you'll need to complete Boxes 1 to 3 below to calculate the amount to declare at Box 26Q.



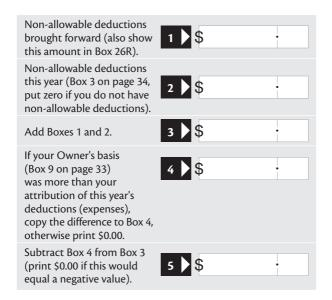
The result is non-allowable deductions this year. Copy the amount from Box 3 into Box 26Q on your IR7L.

Any deductions an owner cannot claim because of the loss limitation rule are carried forward and may be claimed in future years, subject to the application of the loss limitation rule in those years. Owners may only use these deductions against income from the LTC.

Non-allowable deductions

Complete the calculation (Boxes 1 to 5) on the following page if you have:

- non-allowable deductions brought forward from last year (copy the amount from Box 24R Non-allowable deductions on your IR7L 2020 form into Box 26R on your IR7L 2021 form), or
- non-allowable deductions this year (that means Box 26Q has an amount in it).



Prior years' non-allowable deductions claimable this year

If there is a figure in Box 4, you will be able to claim prior years' non-allowable deductions. Enter the smaller number of Box 3 and Box 4 as prior years' non-allowable deductions claimed this year in Box 26S on your IR7L.

Non-allowable deductions carried forward

The amount in Box 5 is the non-allowable deductions to carry forward. Copy this amount into Box 26T.

Example 2 LTC loss limitation rule - current year non-allowable deductions only

The following details are for Company A which is an LTC:

IRD number	12-345-678
Total gross income	\$6,000
Expenses/deductions	\$10,000
Loss	\$4,000
One owner (shareholder):	Sam (100%)
IRD number	91-111-213
Sam's owner's basis	\$5,500.00

Note: Company A is in a partnership with another LTC.

Calculate the non-allowable deductions for Sam:

Attribution of this year's deductions (expenses)	1 > \$	10,000-00
Owner's basis (from Box 9 on page 33)	2 > \$	5,500.00
Subtract Box 2 from Box 1	3 \\$	4,500.00

Box 3 is Sam's non-allowable deductions this year. The amount in Box 3 (\$4,500) is shown at Box 26Q.

Non-allowable deductions brought forward (also show this amount in Box 26R on the IR7L).	1	\$ 0.00
Non-allowable deductions this year (copy from Box 3 on previous page)	2	\$ 4,500.00
Add Boxes 1 and 2	3	\$ 4,500.00
Excess owner's basis (not applicable to Sam)	4	\$ +
Subtract Box 4 from Box 3 (Print \$0.00 if negative).	5	\$ 4,500.00

Box 5 is Sam's non-allowable deductions to carry forward. The amount in Box 5 (\$4,500) is shown at Box 26T.

Company A's IR7L would look like this:



Look-through cor income/loss attril

Non-allowable

and 26R, or su

26T

\$

· ·	er details before completing this form. d attach it to the top of page 3 of the L	TC's IR7 income
Look-through company (LTC) name	COMPANY A	
IRD number	(8 digit numbers start in the second box.	1234567
Owner's name	SAM	
IRD number 26A	91111213	Attribution of it
Attributed income/loss	and tax credits	
Interest – if a loss, put a r	ninus sign in the last box	Deduction for
26C \$		26L > \$
Dividends		Residential rer
26D \$,	26M \$
Māori authority distributi	ions	Overseas tax p
26E ▶ \$,	26N > \$
Overseas income – if a lo	ss, put a minus sign in the last box	Imputation cr
26F ▶ \$		260 \$
Total residential income		Other tax cred
26G \$,	26P > \$
Other rental income – if a	loss, put a minus sign in the last box	Non-allowable
26H \$		26Q \$
Other passive income – i	f a loss, put a minus sign in the last box	Non-allowable
261 🕨 \$,	26R > \$
All other income (not alr loss, put a minus sign in t	eady included at Boxes 26C to 26I) – if a	Prior years' no
26] \$	4,000.00 -	265 > \$

Total income (sum of boxes 26C to 26J) - if a loss, put a minus

4000.00

sign in the last box

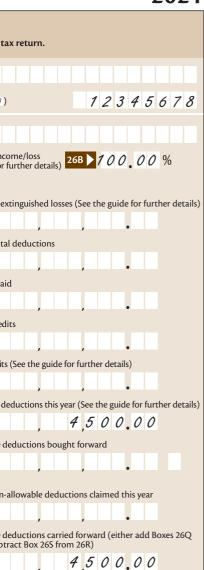
\$

26K

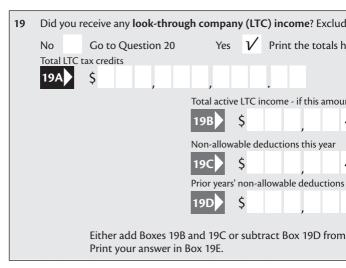
npany (LTC) oution

IR7L March 2021

2021



Sam's Individual income tax return - IR3 Question 19 would look like this:



Sam's adjusted LTC income is in effect calculated by subtracting his allowable deductions (\$5,500) from Company A's gross income (\$6,000) = \$500.

Example 3

LTC loss limitation rule - with nonallowable deductions brought forward

The following details are for Company C which is an LTC in a partnership with another LTC:

IRD number	22-324-252
Total gross income	\$6,000
Expenses/deductions	\$8,000
Loss	\$2,000

Company C's owners (shareholders) details are:

Linda (50%)	IRD number	62-728-293
Marley (50%)	IRD number	31-323-334

Both Linda and Marley had non-allowable deductions last year of \$500.

ere. Se	e the guic	le for furth	ner details.				
nt is a lo	oss, put a n	ninus sign ir	the last Bo	x.			
4 0	00.	00	-				
ĺ							
4 5	00.	00					
	this year						
,							
	Adjusted	LTC income	2				
19B.	19E	\$,	,5	00.	00	

e any income/loss shown at Questions 13, 14, 15, 17, 22, 23, 25 and 27.

Calculate the non-allowable deductions for Linda and Marley:

		Linda	Marley
Attribution of this year's deductions (expenses)	1 > \$	4,000.00	\$ 4,000.00
Owner's basis (from Box 9 on page 33)	2 > \$	6,000-00	\$ 3,000-00
Subtract Box 2 from Box 1	3 🕽 \$	-2,000.00	\$ 1,000.00
Non-allowable deductions brought forward (also show this amount in Box 26R).	4 > \$	500-00	\$ 500.00
Add Boxes 3 and 4. (Print \$0.00 if this would equal a negative value.)	5 🕽 \$	0.00	\$ 1,500.00

Company C's IR7L details for Linda would look like this:

See the guide for further details before completing this form.



Look-through co income/loss attri

26T

Complete this form a	nd attach it to the top of page 3 of the LT	C's IR7 incom
Look-through company (LTC) name	COMPANY C	
IRD number	(8 digit numbers start in the second box.	1234567
Owner's name	LINDA	
IRD number 26A	62728293	Attribution of (See the guide
Attributed income/los	ss and tax credits	
Interest – if a loss, put a	a minus sign in the last box	Deduction fo
26C \$		26L > \$
Dividends		Residential re
26D \$, , , , , , , , , , , , , , , , , , , ,	26M \$
Māori authority distribu	utions	Overseas tax
26E \$, , , , , , , , , , , , , , , , , , , ,	26N \$
	loss, put a minus sign in the last box	Imputation c
26F > \$, , , , , , , , , , , , , , , , , , , ,	260 \$
Total residential income	e	Other tax cre
26G \$, , , , , , , , , , , , , , , , , , , ,	26P > \$
	f a loss, put a minus sign in the last box	Non-allowabl
26H \$, , , , , , , , , , , , , , , , , , , ,	26Q \$
	- if a loss, put a minus sign in the last box	Non-allowab
261 🕨 \$, , , , , , , , , , , , , , , , , , , ,	26R > \$
All other income (not a loss, put a minus sign in	already included at Boxes 26C to 26I) – if a note that the last box	Prior years' n
26] 🕨 \$, 1,000.00 -	265 > \$
Total income (sum of b sign in the last box	oxes 26C to 26J) – if a loss, put a minus	Non-allowabl

1000.00


26K

mpany (LTC) bution

IR7L

March 2021

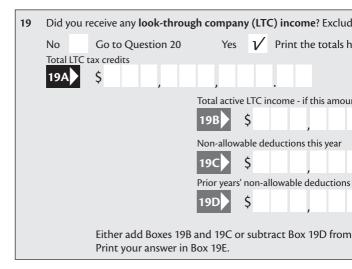
2021



Linda will show her income from Company C on her Individual income tax return - IR3 at Question 19 "Did you receive any look-through company (LTC) income?" as shown below.

Linda's attribution of this year's deductions is not limited, so she can claim her full share of the loss (\$1,000). In addition, she is now able to claim the \$500 she was not allowed last year, making her adjusted LTC income a \$1,500 loss.

Linda's IR3 Question 19 would look like this:



e any income/loss shown at Questions 13, 14, 15, 17, 22, 23, 25 and 27. ere. See the guide for further details.

1,500.00 -

nt is a loss, put a minus sign in the last Box.

claimed this year

Adjusted LTC income

Adjusted LTC income

19B. **19E**

Owner's name

IRD number

Company C's IR7L details for Marley would look like this:


26A

MARLEY

31323334


Attribution of in

(See the guide for



Marley will show his income from Company C on his **Individual income tax return - IR3** at Question 19 "Did you receive any look-through company (LTC) income?".

He would also have \$1,500 non-allowable deductions to carry forward to next year.



Note

For Marley, limiting the deductions has the effect of treating his share of the deductions as \$3,000. When this amount is allowed against his share of the gross income (\$3,000) the result is \$0.00, the amount of the adjusted LTC income.

Marley's IR3 Question 19 would look like this:

19	Did you receive any look-through company (LTC) income? Exclud								
	No	Go to	Question	20	Yes	V	Print th	e totals	s h
	Total LTC	tax credit	S						
	19A	\$	<u>,</u>		,				
				To	otal active	LTC i	ncome - if	this amo	oui
				1	9B	\$			
				N	on-allowa	able de	ductions	this year	
				1	9C	\$,	
				Pı	rior years'	non-a	llowable o	leductio	ns
				1	9D	\$			
			add Boxes			r subt	ract Box	19D fro	m
		Print y	our answe	er in Bo	x 19E.				

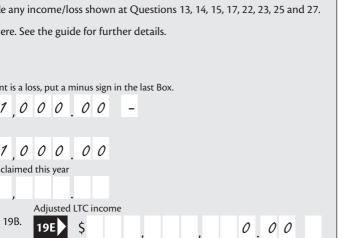
Question 27 Additional disclosure of foreign investments

If the partnership or LTC has an interest in an FIF or CFC, the partners or owners may be required to complete an additional disclosure form for their investments.

Find out more about the base erosion profit shifting (BEPS) hybrid mismatch rules at ird.govt.nz/beps

Full details of the disclosure requirements are available in the May issue of our **Tax Information Bulletin (TIB)** each year.

FIF and CFC disclosure forms are available on our website ird.govt.nz/forms-guides



ACC levies

The amount liable for ACC levies is based on the partners' or owners' share of the partnership or LTC income derived from personal effort that is, "active" declared in the individual partners' or owners' IR3 income tax returns.

Partners' or owners' wages

Regular salaries or wages paid by the partnership or LTC to partners or owners have already had earners' levy accounted for in PAYE withheld. ACC will invoice the partnership or LTC for other levies.

For more information

If you have any questions about ACC or levies, please go to ACC's website acc.co.nz/productslevies or contact the ACC Business Service Centre.

Phone 0800 222 776

Email business@acc.co.nz

Services you may need

Need to speak with us?

Have your IRD number ready and call us on one of these numbers.

General tax, tax credits and refunds	0800 775 247
Employer enquiries	0800 377 772
General business tax	0800 377 774
Overdue returns and payments	0800 377 771

We're open 8am to 8pm Monday to Friday, and 9am to 1pm Saturday. We record all calls.

Our self-service lines are open 7 days a week - except between 5am and 6am each day. They offer a range of automated options, especially if you're enrolled with voice ID.

Find out more at ird.govt.nz/contact-us

Privacy

Meeting your tax obligations means giving us accurate information so we can assess your tax and entitlements under the Acts we administer. We may charge penalties if you do not.

We may also exchange information about you with:

- some government agencies
- another country, if we have an information supply agreement with them, and
- Statistics New Zealand (for statistical purposes only).

You can ask for the personal information we hold about you. We'll give the information to you and correct any errors, unless we have a lawful reason not to. Find our full privacy policy at **ird.govt.nz/privacy**

If you have a complaint about our service

We're committed to providing you with a quality service. If there's a problem, we'd like to know about it and have the chance to fix it.

If you disagree with how we've assessed your tax, you may need to follow a formal disputes process.

Find out more about making a complaint, and the disputes process, at **ird.govt.nz/disputes**

